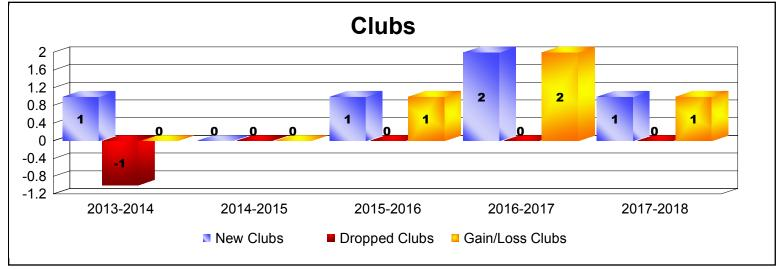
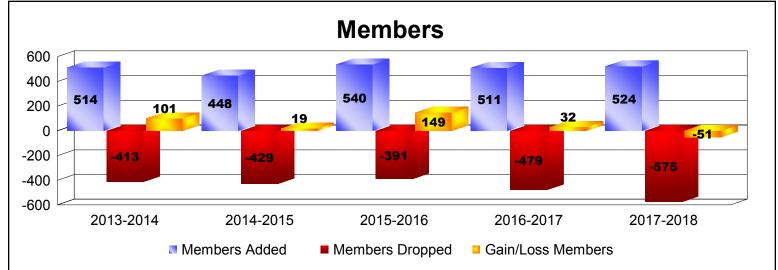
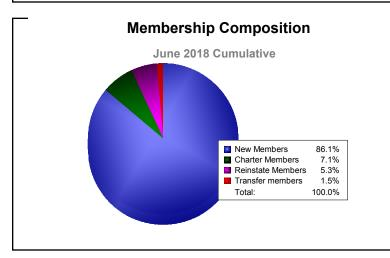
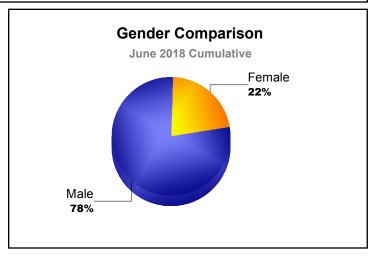
District 300D1 As of June 2018 Cumulative

Year	New Clubs	Dropped Clubs	Gain/ Loss Clubs	New Members	Charter Members	Reinstate Members	Transfer Members	Total Member Added	Total Members Dropped	Gain/ Loss Members
2013-2014	1	-1	0	444	28	35	7	514	-413	101
2014-2015	0	0	0	399	6	29	14	448	-429	19
2015-2016	1	0	1	437	64	26	13	540	-391	149
2016-2017	2	0	2	411	56	33	11	511	-479	32
2017-2018	1	0	1	451	37	28	8	524	-575	-51
Average	1	0	1	428	38	30	11	507	-457	50









MBR0065 Page 1 of 1 8/27/2018 9:23:05AM